

## SMALL BUSINESS CYBER SECURITY GUIDE

cyber.gov.au


Supplemental Guides


For more cyber security measures to help keep your business safe, refer to our Small Business Cyber Security suite at cyber.gov.au



**STEP-BY-STEP GUIDES** 







**QUICK WINS GUIDES** 







## **Table of Contents**

FOREWORD	4
CYBER THREATS: KEY AREAS	5
Malicious Software (Malware)	6
Scam Messages (Phishing)	7
Ransomware	8
SOFTWARE CONSIDERATIONS: KEY AREAS	g
Automatic Updates	10
Automatic Backups	11
Multi-Factor Authentication	12
PEOPLE AND PROCEDURES: KEY AREAS	13
Access Control	14
Passphrases	15
Employee Training	16
SUMMARY CHECKLIST	17
GLOSSARY	18
	CYBER THREATS: KEY AREAS  Malicious Software (Malware)  Scam Messages (Phishing)  Ransomware  SOFTWARE CONSIDERATIONS: KEY AREAS  Automatic Updates  Automatic Backups  Multi-Factor Authentication  PEOPLE AND PROCEDURES: KEY AREAS  Access Control  Passphrases  Employee Training  SUMMARY CHECKLIST

## **Foreword**

This guide has been developed to help small and medium businesses protect themselves from the most common cyber security incidents. A cyber security incident can have devastating impacts on a small business.

At the Australian Cyber Security Centre (ACSC), we see the impact of cyber security incidents each and every day, on individuals, small businesses and large companies.

We recognise many owners and operators of small and medium businesses don't have infinite time or resources to dedicate to cyber security. However, there are simple measures that a small business can introduce to help prevent common cyber security incidents.

Our Small Business Cyber Security Guide has been specifically designed for small businesses to understand, take action, and increase their cyber security resilience against ever-evolving cyber security threats. The language is clear, the actions are simple, and the guidance is tailored for small and medium businesses.

For an overview of cyber security basics, this guide is an excellent place to start. If you want to improve your cyber security further, you can find more information and advice on the ACSC website at **cyber.gov.au**.

Abigail Bradshaw Head of Australian Cyber Security Centre



Nearly 9 in 10 Australian firms adopted new technologies to improve their business continuity during COVID-19.

While modern technology offers businesses a range of opportunities, the benefits of technology can also carry risks. The unfortunate reality is that no business is immune to cyberattacks, and cyber-attacks are growing in pace, scale and sophistication. For this reason, it is important that businesses are aware of the threat landscape, the risks they face and how they can protect themselves.

Collaboration across sectors is necessary in order to maximise our communities' ability to be prepared for cyber-attacks.

In this context, ANZ in collaboration with the Australian Cyber Security Centre (ACSC) is set to play a joint role in securing the digital future for the Small and Medium Businesses. Our combined understanding of the threat landscape and the methods taken by cyber criminals to exploit common vulnerabilities positions us well to provide practical and easy to consume security information.

We are excited to launch the updated Small Business Cyber Security Guide with ACSC, which will allow businesses to better protect themselves and their customers. A collaborative approach works because cyber security is not just a technology matter – it is everyone's business.


Lynwen Connick
Chief Information Security Officer, ANZ

## Cyber Threats: **Key Areas**

For a small business, even the smallest cyber security incident can have devastating impacts.

This section is designed to help small businesses stay alert and prepared. It identifies and explains the most common types of cyber threats and what you can do to protect your business.







## Malicious Software (Malware)

## **What?** Unauthorised software designed to cause harm

Malware is a blanket term for malicious software including ransomware, viruses, spyware and trojans.

#### Why? Disrupt. Damage. Deceive.

**Malware provides criminals with a way** to access important information such as bank or credit card numbers and passwords.

It can also **take control of or spy on** a user's computer. What criminals choose to do with this access and data includes:

- · Fraud
- · Identity theft
- · **Disrupting** business
- · Stealing sensitive data or intellectual property
- · Siphoning computer resources for wider criminal activity


#### Who? Anyone, anywhere

#### Malware creators can be anywhere in the world.

All they need is a computer, technical skills and malicious intent. Criminals can easily access cheap tools to use malware against you.

Criminals cast a wide net and go after the most vulnerable. Through implementing cyber security measures and staying alert to threats, you can protect your business from being the easy target.







#### PROTECTING AGAINST MALWARE

Automatically update your operating system, software and apps

Regularly back up your important data Train your staff to recognise suspicious links and attachments



#### What? 'Dodgy' emails, messages, or calls designed to trick recipients out of money and data

## Criminals will often use email, social media, phone calls, or text messages to try and scam Australian businesses.

These criminals might pretend to be an individual or organisation you think you know, or think you should trust.

Their messages and calls attempt to trick businesses into performing specific actions, such as:

- Paying fraudulent invoices or changing payment details for legitimate invoices
- Revealing bank account details, passwords, and credit card numbers (sometimes known as 'phishing' scams, cybercriminals can mimic official branding and logos from banks and websites to seem legitimate)
- Giving remote access to your computer or server
- Opening an attachment, which may contain malware
- **Purchasing gift cards** and sending them to the scammer

## Where? Emails, Social Media, Phone Calls, Text Messages

Phishing scams are not limited to emails. They are increasingly sophisticated and harder to spot.

Be cautious of urgent requests for money, changes to bank accounts, unexpected attachments, and requests to check or confirm login details.

Visit **scamwatch.gov.au** to report a scam.

#### **Who?** Australian Businesses

#### Scam messages can be sent to thousands of people, or target one specific person.

However, there are common techniques that criminals will use to try and trick your staff. Their messages might include:

- **Authority:** Is the message claiming to be from someone official or someone senior in the business?
- **Urgency:** Are you told there is a problem, or that you have a limited time to respond or pay?
- **Emotion:** Does the message make you feel panicked, hopeful, or curious?
- **Scarcity:** Is the message offering something in short supply, or promising a good deal?
- **Current events:** Is the message about a current news story or big event?



If you think a message or call might truly be from an organisation you trust (such as your bank or a supplier) find a contact method you can trust.

Search for the official website or phone their advertised phone number. Do not use the links or contact details in the message you have been sent or given over the phone as these could be fraudulent.



#### Ransomware

## **What?** A type of malware that locks down your computer or files until a ransom is paid

Ransomware works by locking up or encrypting your files so that you can no longer use or access them. Sometimes it can even stop your devices from working. Ransomware can infect your devices in the same way as other malware. For example:

- · Visiting unsafe or suspicious websites
- · Opening links, emails or files from unknown sources
- Having poor security on your network or devices (including servers)

#### Why? Money

Ransomware offers cybercriminals a low-risk, high-reward income. It is easy to develop and distribute. Ransoms are typically paid using an online digital currency or cryptocurrency such as Bitcoin, which is very difficult to trace. Also in cybercriminals' favour, most small businesses are unprepared to deal with ransomware attacks.

## **Who?** Small, medium and large businesses

Small businesses can be particularly vulnerable, as they are less likely to implement cyber security measures that could help prevent and recover from ransomware.

#### **NEVER PAY A RANSOM**

Paying a ransom does not guarantee a victim's files will be restored, nor does it prevent the publication of any stolen data or its on-sale for use in other crimes. It also increases the likelihood of a victim being targeted again.

If you experience a ransomware incident and require support, call the ACSC's 24/7 Hotline on 1300 CYBERI (1300 292 371).

Irrespective of the decision to pay a ransom, victims are encouraged to report ransomware incidents to the ACSC at cyber.gov.au. Sharing information about incidents helps to protect other Australian businesses.



#### PREVENT AND RECOVER FROM RANSOMWARE

- Regularly backup your important data
- Automatically update your operating systems, software and apps
- Where possible, require multi-factor authentication to access services (page 12)
  - Audit and secure your devices (including servers if you have them) and any internet exposed services on your network (Remote Desktop, File Shares, Webmail). Discuss this with an IT professional if you are unsure.

## Software Considerations: **Key Areas**

Managing your software, data, and online accounts can drastically increase your business' protection from the most common types of cyber threats.

For example, your operating system is the most important piece of software on your computer. It manages your computer's hardware and all its programs, and therefore needs to be updated regularly to ensure you are always using the most secure version.

Improve resilience, stay up to date and stay secure with these software considerations for small businesses.







#### Automatic Updates

#### What? Software Updates

An **update** is an improved version of software (programs, apps and operating systems) you have installed on your servers, computers and mobile devices. An **automatic update** is a default or **'set and forget'** system that updates your software as soon as one is available.

#### Why? Security

- Keeping your operating system and applications up-to-date is one of the best ways to protect yourself from a cyber security incident
- Regularly updating your software will reduce the chance of a cybercriminal using a known weakness to run malware or hack your device
- Saving you time and worry, automatic updates are an important part of keeping your devices and your data safe

#### When? Today & everyday

- Turn on automatic updates, especially for operating systems
- **Regularly check for updates** if automatic updates are unavailable
- If you receive a prompt to update your operating system or other software, you should install the update as soon as possible
- **Set a convenient time for automatic updates** to avoid disruptions to business as usual
- · If you use **antivirus software, ensure automatic updates are turned on**



#### **NOTE:**

If your hardware or software is too old it may be unable to update and could leave your business vulnerable to security issues.

The ACSC recommends upgrading your device or software as soon as possible.

As of 2020, Windows 7, Microsoft Office 2010 and Windows Server 2008 have reached end of support and are no longer secure.

For more information, read the ACSC's Quick Wins guide for End of Support available at cyber.gov.au



#### **Automatic Backups**

#### What? Data backups

A **backup** is a digital copy of your business' most important information e.g. customer details and financial records. This can be saved to an external storage device or to the cloud.

An **automatic backup** is a default or 'set and forget' system that backs up your data automatically, without human intervention.

Safely disconnecting and removing your backup storage device after each backup will ensure it remains secure during a cyber incident.

#### Why? Simple recovery

- · Backing up is a precautionary measure, so that your data is accessible in case it is ever lost, stolen or damaged
- · Allows your business to recover from a cyber incident (such as ransomware) and minimises downtime
- to meet legal obligations^

#### When? Today & everyday

- · Choose a backup system that's right for your business. Consider what you can afford to lose in a worst case scenario to help guide requirements such as how often you backup your data
- · Test your backups regularly by attempting to restore data
- · Always keep at least one backup disconnected from your device, preferably at an offsite location in case of natural disasters or theft
- · Do not connect your backup to devices that are infected with ransomware or viruses





#### **Multi-Factor Authentication**

## **What?** A security measure that requires two or more proofs of identity to grant you access

**Multi-factor authentication (MFA)** typically requires a combination of:

- **something you know** (password/passphrase, PIN, secret question)
- **something you have** (smartcard, physical token, authenticator app)
- something you are (fingerprint or other biometric).

## Why? Significantly more powerful security

MFA is one of the most effective ways to protect against unauthorised access to your valuable information and accounts.

The multiple layers make it much harder for criminals to attack your business. Criminals might manage to steal one proof of identity such as your password, but they still need to obtain and use the other proofs of identity to access your account.

### Where? Accessing important accounts

Small businesses should implement MFA on important accounts wherever possible, prioritising financial and email accounts. Some MFA options include, but are not limited to:

- · Physical token
- · Random pin
- · Biometrics/ fingerprint
- Authenticator app
- Email
- · SMS



# People and Procedures: **Key Areas**

Businesses, no matter how small, need to be aware of and consciously apply cyber security measures at every level.

Your internal processes and your workforce are the last, and one of the most important lines of defence in protecting your business from cyber security threats.

Given small businesses often lack the resources for dedicated IT staff, this section addresses how you can manage access to information in your business, secure your business accounts, and train your staff how to prevent, recognise and report cyber security incidents.







#### **Access Control**

## What? Managing who can access what within your business' computing environment

Access control is a way to limit access to a computing system. It helps protect your business by restricting access to:

· Files and folders

Mailboxes

Applications

· Online accounts

Databases

Networks

## Why? To minimise risk of unauthorised access to important information

Typically, staff do not require full access to all data, accounts, and systems in a business in order to perform their role.

This access should be restricted where possible, so that employees and external providers do not accidentally or maliciously endanger your business.

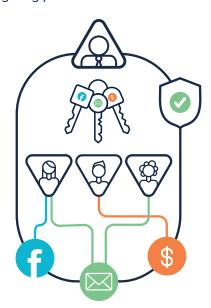
Access control systems and procedures allow a business owner or operator to:

- **Decide who should access** certain files, databases, and mailboxes
- Control any access permitted to external providers e.g. accountants, website hosting providers
- Restrict who has access to accounts such as supplier websites and social media
- **Reduce potential damage** if any accounts, devices, or systems are compromised
- **Revoke access to systems and data** when an employee changes roles or leaves the business

#### Who? Principle of least privilege

Depending on the nature of your business, the principle of least privilege is the safest approach for most small businesses.

It gives users the bare minimum permissions they need to perform their work. This also reduces the risk of an 'insider' accidentally or maliciously endangering your business.



#### **ACCESS CONTROL PRINCIPLES**

- Transition your employees from 'Administrator' accounts to standard accounts on business devices
- Review access permissions on digital files and folders
- Do not share accounts or passphrases/ passwords between staff
- Remember to revoke access, delete accounts and/or change passphrases/passwords when an employee leaves, or if you change providers

#### Small Business Cyber Security Guide



#### **Passphrases**

#### What? A more secure version of a password

Multi-factor authentication (MFA, see page 12) is one of the most effective ways to protect your accounts from cybercriminals. However if MFA is not available, then you should use a passphrase to protect your account.

A passphrase uses four or more random words as your password. For example, 'crystal onion clay pretzel'.

#### Why? Secure and easy to remember

Passphrases are hard for cybercriminals to crack, but easy for you to remember.

Create passphrases that are:

- **Long:** The longer your passphrase, the better. Make it at least 14 characters in length.
- Unpredictable: use a random mix of unrelated words. No famous phrases, quotes or lyrics.
- Unique: Do not reuse passphrases on multiple accounts.

If a website or service requires a complex password including symbols, capital letters, or numbers, you can include these in your passphrase. Your passphrase should still be long, unpredictable and unique for the best security.

#### Where? Your accounts and devices

If you are unable to use MFA on an account or device, it is important to use a passphrase to stay secure. In these situations, a secure passphrase may be the only barrier between adversaries and your valuable information.

Remember to make your passphrases unique, as reusing a password makes it easy for a cybercriminal to hack multiple accounts.

For more advice on creating passphrases, see the ACSC's Creating Strong Passphrases guide available at cyber.gov.au



Password managers (which can also be used to store passphrases) enable good cyber security habits. Having a unique passphrase for every valuable account may sound overwhelming; however, using a password manager to save your passphrases will free you of the burden of remembering which passphrase goes where. Ensure that any password manager you use comes from a trusted and reputable source and is protected with its own strong and memorable passphrase.

15



#### **Employee Training**

What? Education to protect your staff and business against cyber threats

#### Teach yourself and your staff how to prevent, recognise and report cybercrime.

Train your employees in cyber security basics, including updating their devices, securing their accounts, and identifying scam messages.

You should also consider implementing a **cyber security incident response** plan to guide your business and your staff in the event of a cyber incident.

This will help you understand your critical devices and processes, as well as key contacts that you can use to respond and recover.

## Why? Employees can be the first and last line of defence against cyber security threats

Training can change the habits and behaviour of staff and create shared accountability in keeping your business safe.

Cyber security is everyone's responsibility.

## When? Regular cyber security awareness and training

#### Cyber security is continuously evolving.

Keeping everybody up to date on cyber security threats could be the difference between whether or not a criminal gains access to your money, accounts or data.

"Teach yourself and your staff how to prevent, recognise and report cybercrime."



#### **CYBER SECURITY AWARENESS TIPS**

- Train your staff to recognise suspicious links and attachments
- Provide updated cyber security training on a regular basis
- Create a cyber security incident response plan
- Encourage a strong cyber security culture
- Share examples of scam messages to help staff identify cyber security threats

## **Summary Checklist**

#### **Software Considerations**

- Automatically update your operating systems, software and apps
  - If you receive a prompt to update your operating system or other software, you should install the update as soon as possible
  - Set a convenient time for automatic updates to avoid disruptions to business as usual
- Regularly backup your important data
  - Test your backups regularly by attempting to restore data
  - Always keep at least one backup disconnected from your device
- Enable MFA on important accounts wherever possible
  - MFA is one of the most effective ways to protect your valuable information and accounts
  - Prioritise financial and email accounts for maximum effect

#### **People and Procedures**

- Manage who can access what within your business
  - Use the principle of least privilege for access permissions
  - Remember to delete accounts and/or change passphrases/passwords when an employee leaves
- Where MFA is not possible, use passphrases to protect accounts and devices
  - Passphrases use four or more random words as your password
  - Passphrases are most effective when they are long, unpredictable and unique



- This may include updating their devices, securing their accounts, and identifying scam messages
- Provide updated cyber security training on a regular basis



## Glossary

#### **Antivirus Software**

A software program designed to protect your computer or network against computer viruses.

#### App

Also referred to as a mobile application, an app is a term for software that is commonly used for a smartphone or tablet.

#### **Attachment**

A file sent with an email message.

#### **Authenticator App**

An app used to confirm the identity of a computer user to allow access through multi-factor authentication (MFA).

#### **Biometrics**

The identification of a person by the measurement of their biological features, e.g. fingerprint or voice.

#### **Bitcoin**

A digital currency (cryptocurrency), used on the Internet for various services.

#### **Brute Force Attack**

A type of attack that generates millions of character combinations per second. They are effective against short or single word passwords.

#### Cloud

A network of remote servers that provide massive, distributed storage and processing power.

#### Cybercriminal

Any individual who illegally hacks a computer system to damage or steal information.

#### Data

Data is information including files, text, numbers, pictures, sound or videos.

#### **Default Settings**

Something a computer, operating system or program has predetermined for the user.

#### **Dictionary Attacks**

A type of attack that generates millions of potential

attempts based on rules and databases. These are effective against less complex and commonly used passphrases.

#### **Encryption**

The process of making data unreadable by others for the purpose of preventing others from gaining access to its contents.

#### **Network**

A collection of computers, servers, mainframes, network devices, peripherals, or other devices connected to one another to allow the sharing of data.

#### **Operating System**

Software installed on a computer's hard drive that enables computer hardware to communicate with and run computer programs. Examples: Microsoft Windows, Apple macOS, iOS, Android.

#### **Software**

Commonly referred to as programs, collection of instructions that enable the user to interact with a computer, its hardware or perform tasks.

#### Spyware

A program designed to covertly gather information about a user's activity on their device.

#### Token

A secure code generated by a physical device or authenticator application for use during multifactor authentication. A token may also refer to the physical device generating the secure code which are small enough to fit on a keychain or are shaped like a credit card.

#### Trojans

A type of malware that is often disguised as legitimate software, but contains malicious code used by cybercriminals to gain access to users' systems.

#### **Virus**

A program designed to cause damage, steal personal information, modify data, send email, display messages or a combination of these actions.



#### Disclaimer.

The material in this guide is of a general nature and should not be regarded as legal advice or relied on for assistance in any particular circumstance or emergency situation. In any important matter, you should seek appropriate independent professional advice in relation to your own circumstances.

The Commonwealth accepts no responsibility or liability for any damage, loss or expense incurred as a result of the reliance on information contained in this guide.

#### Copyright.

 $\hfill \mbox{$\odot$}$  Commonwealth of Australia 2021.

With the exception of the Coat of Arms and where otherwise stated, all material presented in this publication is provided under a Creative Commons Attribution 4.0 International licence (www.creativecommons.org/licenses).

For the avoidance of doubt, this means this licence only applies to material as set out in this document.



The details of the relevant licence conditions are available on the Creative Commons website as is the full legal code for the CC BY 4.0 licence (www.creativecommons.org/licenses).

#### Use of the Coat of Arms.

The terms under which the Coat of Arms can be used are detailed on the Department of the Prime Minister and Cabinet website (www.dpmc.gov.au/government/commonwealth-coat-arms).

For more information, or to report a cyber security incident, contact us: cyber.gov.au | 1300 CYBER1 (1300 292 371)



